

AMTICO ASSURA LAUNCH 2011




THE MODIFIED WEAR LAYER OF AMTICO ASSURA OFFERS ENHANCED SLIP RESISTANCE WITHOUT COMPROMISING AESTHETICS.

ASSURA'S SLIP PERFORMANCE CHARACTERISTICS PROVIDE THE BEST BALANCE BETWEEN DESIGN FLOORING AND SAFETY FLOORING, WHILE STILL BEING EASY TO MAINTAIN. ALTHOUGH NOT CLASSIFIED AS A SAFETY FLOOR, AMTICO ASSURA MEETS INTERNATIONALLY RECOGNIZED EUROPEAN AND US SAFETY STANDARDS.

ASSURA'S 26 FINISHES PROVIDE A BROADER RANGE OF DESIGNS AND LAYOUTS, UNLIKE MANY TRADITIONAL SAFETY FLOORS, WHILE STILL MAINTAINING A HIGH LEVEL OF DURABILITY AND PERFORMANCE WITH A 20 YEAR WEAR-OUT WARRANTY. CHOOSE FROM WOOD, STONE OR ABSTRACT, UTILIZING THE VERSATILITY OF AMTICO ASSURA, HIGH DESIGN, ENHANCED SLIP RESISTANCE, TO RETAIN A HIGH-CLASS FINISH WHERE A HIGH PERFORMANCE FLOOR IS REQUIRED.





Backing Layer

*Urethane is standard on all products (with exceptions). Please refer to the product sections for further details.

Urethane Treatment

A surface that protects against everyday wear and tear. Added slip, scuff and stain resistance and lower maintenance.

Performance Wear Layer 1 and 2

Impregnated with engineered ceramic particles for improved slip resistance in wet conditions. These high density wear layers are designed to withstand indentation and protect against everyday wear and tear. High durability. (R10 rating)

Aesthetic Layer Created by our in-house design team.

Backing Layers Made from 100% recycled materials (the whole product is 100% recyclable).

AMTICO ASSURA MULTIPLE PERFORMANCE SYSTEM

AMERICAN OAK

NATURAL LOOKS



Size availability: 76mm x 915mm (3" x 36"), 114mm x 915mm (4.5" x 36"), 152mm x 915mm (6" x 36") Fused Birch is also available as: 305mm x 305mm (12" x 12"), 305mm x 457mm (12" x 18"), 457mm x 457mm (18" x 18") Finish: Tick wood grain with bevelled edges and urethane coating Price Point:

Advanced

FOSSIL LIMESTONE

ENHANCED PERFORMANCE



HONED LIMESTONE NATURAL



LIMESTONE AA0SLK14



SEDIMENTARY SANDSTONE LIGHT AA0SSD14



JURA YELLOW AA0SJA75



FOSSIL LIMESTONE AA0SFL33



COMPOSITE CALCIUM AA0SGN11



COMPOSITE PUMICE AA0SGN31



COMPOSITE FLINT AA0SGN32



EXPOSED CONCRETE AA0SEC30



CUMBRIAN SLATE AA0SSL32

Size availability: 305mm x 305mm (12" x 12"), 305mm x 457mm (12" x 18"), 457mm x 457mm (18" x 18") Finish: Ceramic with bevelled edges and urethane coating Price Point: Advanced

LINEAR METALLIC STEEL

HIGH DESIGN







LINEAR SHALE AA0ALA31





LINEAR METALLIC STEEL AA0ALA21



BACK TO BLACK VAMP AA0ABB22

Size availability: 305mm x 305mm (12" x 12"), 305mm x 457mm (12" x 18"), 457mm x 457mm (18" x 18") Back to Black Vamp is also available as: 76mm x 915mm (3" x 36"), 114mm x 915mm (4 ¹/2" x 36"), 152mm x 915mm (6" x 36") Finish: Linear - Ceramic with bevelled edges and urethane coating Back to Black - Tick wood grain with bevelled edges Price Point: Advanced







Please refer to our website for detailed warranty information, FloorCare and installation instruction





